

AGE: _____

CLUB NAME:

Record book beginning date: _____

Record book finish date: _____

Why Keep Records?



Keeping Records on your project can be interesting and fun – not dull or boring.

Good records will:

- > Help you learn about your project and all that goes into it.
- > Help you plan future projects.
- > Teaches you safe practices and checks and balances.
- > Improves your management practices.
- > Gives you a record of your project activities.

Keep this record as part of your Person 4-H Records. This information is helpful for you to plan future year's projects, as well as if you ever apply for 4-H awards or a 4-H Scholarship.

Remember – Records are not better than what YOU put into them!

I understand that this is a COMPLETED Archery Project Record Book as required.

4-H'ers Signature: _____

4-H'ers Leader's Signature: _____

Leaders' objectives to 4-H members:

- Experience the obligation and responsibility required in safe shooting practices.
- Experience and cope with the "values" and "attitudes" of responsibility, in a relatively unsupervised environment.
- > Supervision will be on a periodic basis.
- Experience competition through various shooting sports events throughout the state.

MSU Montcalm Extension 211 W. Main Street, P.O Box 368 Stanton, Michigan 48888 (989) 831-7500 https://www.canr.msu.edu/montcalm-county/montcalm_county_4_h/

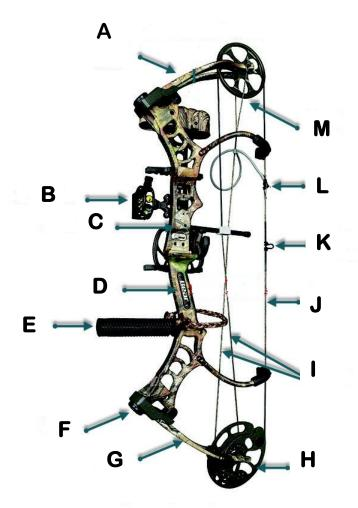
Your Goals and Objectives for the Year

List up to 3 goals for you 4-H shooting sports project for this year. For each goal, list at least 3 objectives you need to accomplish to reach those goals, like how / what will you do to reach this goal?

Goal 1:	 	
Objective 1:	 	
Objective 2:		
Objective 3:		
Goal 2:		
Objective 1:	 	
Objective 2:	 	
Objective 3:	 	
Goal 3:	 	
Objective 1:	 	
Objective 2:	 	
Objective 3:		

Parts of a Bow

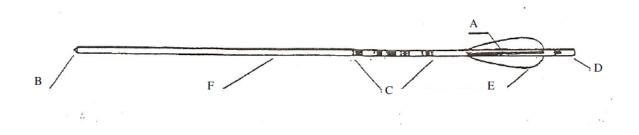
(Match the parts of the bow to their corresponding letters)



Idler Cam	Upper Limb	Nocking Loop
Cables	Bow String	Bow Site
Peep Site	Cam	Arrow Rest
Limb Bolt	Stabilizer	Lower Limb
Grip		

Parts of an Arrow

(Match the parts of the arrow to their corresponding letters)



Point
 Shaft
Nock

Fletching
Index Feather (Vane)
Crest

Safety Rules

Ages 9 to 11 - 3 rules; 12 to 16 - 6 rules; 17 to 19 - 10 rules

RULE 1:	 	
RULE 2:	 	
RULE 3:	 	 <u> </u>
RULE 4:		
RULE 5:	 	 <u> </u>
RULE 6:	 	
RULE 7:	 	
RULE 8:	 	
RULE 9:	 	
RULE 10:	 	

Safety Equipment

Answer the following questions:

Explain the importance of having proper safety equipment: _____

List the safety equipment you use for your discipline: _____

How to Maintain Your Bow

Explain the importance of maintaining your bow:

Explain how you maintain your bow:

Equipment Inventory

(add additional pages if needed)

1	

Practice Records

(add additional pages if needed)

Date	Description of Practice	Comments/Observations

Competitive Events

Competitive Event	Possible Score	Your Score
	Competitive Event	Competitive Event Possible Score

Know Your Bow


- 1. What brand of bow do you have?
- 2. Do you shoot with sites?
- 3. If so, what type of sites do you use?
- 4. What type of release aid do you use?
- 5. What release aid are you not allowed to use?
- 6. Do you use any other pieces of equipment?
- 7. What other equipment are you allowed to shoot with?

3-D Archery

- 1. What are the 4 different scores you can get when shooting 3-D archery?
- 2. How many arrows do you shoot at each target?
- 3. Where is the kill zone on a deer?
- 4. Between what distances do you shoot the target?
- 5. What is the maximum draw weight?
- 6. What is the maximum stabilizer length?



Select a shooting sports related topic (preferably a safety related topic) and learn more about it. Examples: the development of ear and eye protection, history of a bow type, an important person in the history of bows or anything dealing with hunting. List the sources you used (use additional pages if needed).



Photographs

How Did You Do?

Rating Scale: Excellent (5) Very Well (4) OK (3) Not so well (2) Poorly (1)				
Goal 1:				
	Explanation:			
Goal 2:				
Rate:	Explanation:			
Rate:	Explanation:			

Project Review

Have one or more of your shooting sports leaders fill out this page.

Discipline:
Comments:
Reviewer's Signature and Date
Discipline:

Comments: _____

Reviewer's Signature and Date

My 4-H Archery Project Record Book Score Sheet

4-H Member: _____

4-H Club: _____

Page	Description	Possible Points	Your Points
1	Cover Sheet	5	
	Information is neat and complete		
2	Why Keep Records	5	
	Leader reviewed/signed book		
3	Your Goals and Objectives	10	
	Information is neat and complete		
4 - 5	Parts of a bow and arrow	10	
	Information is neat and complete		
6 - 7	Safety rules and equipment	10	
	Information is neat and complete		
8	How to maintain your bow	5	
	Information is neat and complete		
9	Equipment inventory	5	
	Information is neat and complete		
10 - 11	Practice records / competitive events	10	
	Information is neat and complete		
12	Know your bow	5	
	Information is neat and complete		
13	3-D Archery	5	
	Information is neat and complete		
14	Report	5	
	Information is neat and complete		
15	Photographs	5	
	Information is neat and complete		
16	How did you do?	5	
	Information is neat and complete		
17	Project Review	5	
	Information is neat and complete		
	TOTAL POINTS A: 70-90 B: 55-69 C: 40-54 DQ: Under 39	90	